

Journal of Engineering Sciences Assiut University Faculty of Engineering Vol. 47 No. 1 January 2019 PP. 16 – 28



EVALUATION OF THE NANO CEMENT PRODUCTION FOR CONCRETE STRUCTURES IN EGYPT

Mohamed S. Khalafalla

Construction Research Institute, NWRC

Received 14 October 2018; Accepted 4 November 2018

ABSTRACT

Production of Nano cement using Nanotechnology is considered a new potential approach in the construction material industry. It has the ability to decrease the size of the cement particle to the Nano scale which increases the cement chemical activity. In this technology, high-performance cement is produced while preserving the environment. To evaluate the economics of establishing a Nano cement unit in an existing typical factory in Egypt, the Cement Factories on canal way in Egypt are selected as a case study. The economic indicators used for the evaluation include Net Present Value (NPV), Internal Rate of Return (IRR), and Break Even Point (BEP). The results were used to decide on the feasibility of building Nano cement unit. It was found that Net Present Value has a positive amount between two interest rate 10% to 30%. The Internal Rate of Return indicator requires increasing the revenue by 38.80% above the interest rate of Central Bank of Egypt. Finally, Break Even Point is gained before one year of production of 720000 ton annually and within 6 years at variable cost/price. Therefore, establishing the product line of Nano cement in Egypt raises the economic return and enhances the concrete quality.

Keywords: Nano cement, cement industry, cement economic.

1. Introduction

The harsh environmental conditions that usually face water structures can cause a lot of deterioration problems. Solving these problems may be done through improving the material used in the construction. Cement is the main material of concrete and therefore, cement manufacturing process is very vital for the construction industry. Portland cement clinker manufacturing requires a large amount of energy and produces large amounts of CO_2 . Hence, one of the strategies to solve these problems is the use of alternate fuels. Nowadays, the main objective of cement industry is to reduce the environmental impact involved in the manufacturing process. Such tasks include reducing CO_2 emissions to decreasing energy consumption and improving the clinkerization process efficacy. Nanoparticles may exhibit size-related properties dissimilar from those detected in bulk materials. It considers the bonding the bonding between bulk materials and molecular structures. At nanoscale, the atoms percentage becomes significant providing special properties.

The development in Nano-technology guided the development of the so-called "Nano Cement". Nano cement can be defined as the cement that has been chemically treated and regrinded to the nanometer scale. Such cement has higher characteristic conditions than the traditional cement. The concrete produced using Nano cement is normally of lesser pores, lower porosity, and consequently better quality. Moreover, Nano cement based-concrete has also higher hydrodynamic resistance to tidal waves. Moreover, Nano cement is a good alternative to grout used for rehabilitation and strengthening of existing structures due to its high compatibility with different surfaces. Nano cement matrix has the ability to produce a higher percentage of calcium silicate hydrate and fill the pores well. For these reasons, it is highly recommended to encourage such a vital industry and focus the research on its development in Egypt.

Nano cement is a modified Portland cement and it makes possible to produce concrete with high strength, water and frost resistance and durability at a high economic efficiency of production and application ^[1]. The obtained performance characteristics of Nano cement are the best in the cement industry history. One of the exclusive properties of Nano cement is the ability to concrete injection and interacts with its components. Therefore, specialized construction companies use Nano cement to repair precast concrete products of large dimensions as shown in Figure 1 ^[2]. The compressive and flexural strength of concrete with Nano cement after 28 days increase by 60 % and 17% consecutively, without thermal treatment ^[2].

Sabdonoa et al. studied the improvement in compressive strength of mortar with Nano cement content ^[3]. Bickbau and Shykun presented the production of ultra-high strength concrete with Nano cement ^[4]. Ikhlef provided results of different tests investigating the mechanical and physical characteristics of mortars and concretes consisting of Nano cement. The results showed improvement of water absorption of mortar and concrete. The compressive strength at 28 days of concrete was increased by 10-65% ^[5].

The proved ability of Nano cement to long-term storage without loss of activity is very important. The results of recent testing of fresh and one-year stored Nano cement were recorded. Nano cement can be produced by low-clinker content. The reaction between cement molecular and sand repeatedly depends on the fact that their sizes are nearly equal, so the water content decreases in the system due to configure hydrosilicate. In low-clinker Nano cement, the cement hydration is escorted by the binding of Ca (OH) 2^[1].



Fig. 1. Repaired precast crane by Nano cement **a.** Surface damage **b.** Crane after repair with Nano cement

It is evaluated that roughly 5 billion tons of cement are produced all over the world every year with a high increment in the demand. Certainly, this massive production of cement has an effect on power generation and quality of environment and therefore requires huge costs. It is important to develop alternative binders which are cost-effective and environmentally friendly. Utilizing nanotechnology for creating Nano cement might be considered as a potential approach to achieve that goal. This industrial technology can be reached by decreasing the grain particle of cement to the nanoscale and therefore, increasing the surface area which leads to increase of chemical activity and nucleation effect. Thus, the mechanical strength and durability of concrete will be improved ^[1].

Bickbau recounted usage of Nano cement to reduce shrinkage and porosity and accordingly increased the long-term durability of concrete ^[6]. From an economic point of view, Bickbau discussed the operation of the low-clinker Nano cement technology and presented that there is a real chance to decrease the cost per unit weight (ton) of cement by 40–60 kg with the same fuel content. This means the cement manufacture developed without built-up a new stages and the gas emissions reducing by 30 to 40% per ton ^[7]. In this technology, the amount of carbon dioxide emitting from cement factories is reduced significantly through reduction of the produced cement, therefore, can be more friendly with environment in addition to the quality of produced cement ^[8]. This technology adapts with the special requirements of civil engineering. Depending on structure requirements such as crack resistance, corrosion resistance and mechanical strength, additional material such as Silicon Dioxide nanoparticles (SiO2), Carbon nanotubes and Aluminum Oxide nanoparticles (Al2O3) will be mix with clinker to improve the chemical composition of Nano Cement. ^[9-10].

As in situ cases, ultra-high-performance concretes (UHPC) are Nano optimized materials used in the United States for bridges. Iowa built the first UHPC Bridge in North America in Wapello County. It was a joint project between Wapello County and the DOT.

Currently, there are several trial photocatalytic pavements sections that have been either built or are being planned. One such section using TiO2 is in St. Louis, MO, USA. This pavement is a new highway constructed in 2011.

In 2012, Rusnano Ltd certificate six types of Nano cements to verify a full agreement to produce Nano cement with general purpose. In 2014, the Russian Federation approved Nano modified Portland cement technical conditions and established international patents of Nano cement^[11].

The studies above indicated the impacts of Nano cement on the field of concrete manufacturing. Hence, it is necessary to evaluate the economics of this technique as appropriate for the specifications of each country. This paper assesses the suitability of presenting nanotechnology through the Nano cement production unit within an existing cement factory. The feasibility of establishing a production line of Nano cement in typical cement factories on canal way in Egypt, using local silica sand, is being studied.

2. Material and method

Nano cement was produced by adding mineral supplement as fly ash and silica or slag sand with crushed modified clinker ^[12]. The moisture content of the mill mixture (**Figure 2**) was within 3% using a drying unit. This mill is consisting of two chambers separated by intermediate diaphragm according to the grinding size. At the end of the mill, found outlet diaphragm to control the finial grinding size. The mixing line is grinded for 40 minutes in the mechanochemical mill until producing the Nano cement as a result of chemical activation of modified clinker ^[7]. **Figure 3** indicates the chart of Nano cement production steps. For one ton of grind, clinker needs one ton of silica sand and polymeric modifier (0.6%–2.0% of silica sand additive) in dry form. These simple raw materials used allow overall cost reduction, and it will be a cost-effective line in terms of materials. The mineral is added in 25 mm diameter and gypsum with 5% moisture content. Two tons of Nano

cement is extracted. The power cost for one ton of cement is decreased considering the cost for the additional grinding and energy ^[7]. The clinker modifier (Silica sand and gypsum) takes place to adjust the mix before the burning process.

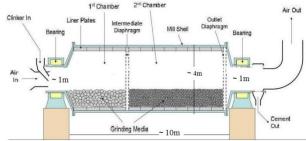


Fig. 2. Turbine ball mill; (Source: http://www.hxjq-crusher.com/products/chinaware-ball-mill.html).

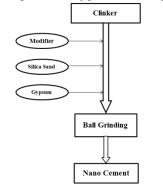


Fig. 3. Flow Chart of Nano-cement Production.

The Nano cement produced is tested in terms of soundness, setting times, fineness and mechanical strength. A channel of experts shall be established to the comprehensive quality control (QC) program. Specific surface area (SSA) of Nano cement proposed is $3.5*10^6$ cm²/g whiles Ordinary Portland Cement SSA = 3112 cm²/g ^[13]. The demand proportion depends on the property desired, product quality, and price (which requires government support in early stage of production).

3. Study plan

The plan suggests the production of Nano cement for concrete structures especially water structure through improving the production line in typical cement factories on canal way in Egypt. <u>Data collection from these existing factories utilized to analyze the economic indicators of Nano cement production</u>. These factories were chosen because no additional funds are required for producing a new product line and the raw materials are available in the zone of the surrounding mountain area.

3.1. Materials

Various materials can supply Nano Cement Line based on the raw material in the factories zone. Sand is used in desert regions while dust and slag are exist in factories region. Egypt is rich in high pure silica sand in the form of quartz mineral which contains a high ratio of silica (99% SiO2). Sinai is selected as a supply region for raw material since it is near to the factories (about 100 km). 10% clinker will be separated before curing and processing to support Nano cement generator unit. Tables 1 and 2 indicate the characteristics of Sinai sand and clinker cement respectively ^[5]. A polymeric modifier contained 60 wt % of sodium

naphthalene sulfonate and mineral silica by 30 wt %. It provides the formation of continuous Nano shells as capsules of Sodium naphthalene sulfonate structured by calcium cations. Sodium naphthalene sulfonate (the addition modifier) is planned to be imported from China. Sinai Company -the nearest factory- is a target to supply gypsum. For one ton Nano cement, the raw materials weight and prices of sources used by Egypt currency (pound) are shown in Table 3. At the time of the study, the total cost of materials was 916 pound per ton.

Table 1.

Sand Chemical Compounds

Oxides	SiO ₂	Fe ₂ O ₃	Al_2O_3	CaO	MgO	Na ₂ O	K ₂ O	Losses
Weight%	99.2	0.092	0.66	1	0.04	0.04	0.03	0.4

Table 2.

Chemical and Physical Properties of Portland cement

Property	Unit	Value
Loss on Ignition	%	≤ 5.0
Insoluble Residue	%	≤ 5.0
Sulphate (SO3)	%	≤ 3.5
Chloride Content (CL)	%	≤ 0.10
Setting Time (Initial)	min	≥ 60
Soundness (Expansion)	mm	≤ 10
Compressive Strength 2D	MPa	≥ 10
Compressive Strength 28D	MPa	≥ 42.5

Table 3.

Weight and Cost of Raw Material for one Ton Nano Cement

	Clinker	Silica Sand	Gypsum	Modifier	Total
Percentage	74.5	20	4	1.5	100
Weight (kg)	756	203	40.6	15.2	1015
Price (Pound)	733	101	26	56	916

3.2. Ball mill

China was developing cement production and produced 2.50 billion tons in 2014 ^[11]. China is the best choice to import equipment under the condition of prices and quality. A (4.2×11.0) m ball mill with functioning power and feeding is suitable to fit this task. 800 kW is the power of motor for 25-130 ton/h. The screen filter passes particles with less than 25mm in size into mill. Storage tower stores the feeding materials such as clinker, sand, gypsum. The silos have the ability to store nearly 100 tons. Polyester Fiber is designated as a bag filter for cement dust.

4. The Costs and revenue of unit

4.1. Principal cost

The initial cost in terms of construction, devices and technicians is the main cost required for this project. Shykun studied the cost of devices ^[14] and indicated that the devices cost with installation is about 168.5 million LE, as shown in Table 4. Structure with vital facilities and devices are the components that will annually depreciate but require maintenance. Nasr predicted the depreciation annual rate and maintenance between

(5%–10%), 3%-10% respectively ^[15]. **Table 5** indicates the main cost due to the machine consumption and 26.3 million LE is the total annual cost to produce 720000 tons.

Table 4.

Summary of Capital Costs of the Proposed Project

Elements	Land,	Devices (Ball Mill,	Transport,	Total of
	Structure, and	Bunkers, filtration,	Installation and	capital fixed
	Facilities	and laboratory)	Operation	cost
Cost (Million LE)	Available	166.75	1.75	168.5

Table 5.

The Estimated Annual Fixed Financing Cost

Elements				Devices			
Elements	Land Structur		Electrical and Water	Furniture	Air- Condition	Devices	
Cost	-	-	281400	43900	26400	168500000	
Consumption rate %	-	-	5.00%	5.00%	10.00%	5.00%	
Maintenance rate %	-	-	3.00%	5.00%	10.00%	10.00%	
Total Cost			22512	4390	5280	25275000	
Total annual Cost	25307182						
Annual insurance		1012287.28					
Total Annual Sum Cost		26319469.28					

4.2. Operating costs

The production of bill mill is proposed to be 100 t per hour. Therefore, in one day, production line can reach 2400 t depending on 8 hours' work for one shift. Therefore, the production may reach 720,000 ton per year.

Operations, raw material and management costs are the total annual variable costs. One ton of Nano cement costs in range of **1200~1500** LE depending on the variable costs. Gas, power, water, and other services called operational necessities. Depending on the prices in the study period it almost costs 2.44 pound/ton as shown in **Table 7**. The raw material required to produce one ton of Nano cement is estimated to be 916 pounds, as detailed in **Table 3** and **Table 7**. The operating staff of the unit is divided into two teams; engineering and technicians while top management in the factory takes charge of management and their salary should be increased. **Table 6** indicates the workers required for operation. The range of monthly salary is between 3200 and 12000 pounds depending on the position, therefore, the total annual salaries are estimated to be 2.96 million pounds.

Table 6.

The Salary of Board Member ^[16]	
--	--

Board Unit	Jobs	No	Salary	Salary/Month
	General manager	1	6000	6000
Management	Directors	1	4500	4500
	Accountant	1	3500	3500
	Mechanical Engineer	3	12000	36000
Engineering	Civil Engineer	2	10000	20000
	Chemical Engineer	2	10000 20000 8000 16000 10000 30000	16000
Technical	Technician	3	10000	30000
	Technician assistant	6	6500	39000
rechnical	Skilled Workers	6	9000	54000
	Workers	12	3200	38400
Service Guards		available	available	=
Total salary/month				247400
Total salary/year		296880	0	

Table 7.

Annual Variable Cost

Element	Cost(L.E)/ton	Cost (Million Pound)
Operational	2.44	1.76
Raw Materials	916.00	659.52
Management	4.12	2.97
Consumption & Maintenance	36.55	26.32
Total Annual variable Cost	959.12	690.57

4.3. Income

The proposed price is suggested to be 1500 pound per ton (more than the current price of cement in the market) since the demand will change the price. The marketing depends on how to present Nano cement for concerned partners, consulting bureaus, and construction companies. By this proposed price, Nano cement is competitive with the ordinary Portland cement sold at 1100 LE per ton in the local market at March 2018.

The estimated income for the factory is in the range of 1080 million pounds per year for an estimated 720000 ton/year. The rate of selling gradually increases with the first year at selling rate of 50 %, second year 75%, and the third year settles at 100%.

5. Economic indicator study

Depending on time value impact, the economical items are discussed to evaluate the financials of the production line.

5.1. Net present value (NPV)

The definition of Net Present Value (NPV) is the "the sum of the present value (PV) in terms of revenue and expenses over a specific time" ^[17].

$$NPV = \sum_{t=0}^{t=n} \frac{C_t}{(1+r)^t} - C_0$$
 Eq.1

Where:

Ct= Net cash inflow during study period,

t= number of time periods

 $\mathbf{r} = \text{interest rate}$

C₀: total initial investment costs

Depending on the hypothesis of -study period- the cost and revenue per year does not increase as shown in **Figure 4**. The present value will be an inverse relationship with the years indicated as shown in **Figure 5**. It indicates the comparison between NPV cost and revenue by 10% discount. The NPV cost value will be the lowest value after 10 years by 304.03 million LE, whereas the annual revenue is expected to be 458.03 million LE after the same period. **Figure 6** indicates NPV cost/revenue comparison with 30% reduction. It should be noted that after 10 years the lowest cost value will be 67.60 million LE, whereas, the annual revenue will reach 101.84 million LE. The difference between total sum of revenues and cost is positive by (1208.28 million LE) at a discount rate 10%, whereas at 30% the difference reach (352.24 million LE). This indicates that the project is economically feasible and can make profit.

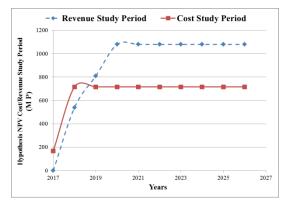


Fig. 4. Hypothesis of NPV Cost/Revenue for Study Period

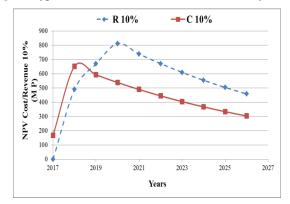


Fig. 5. Hypothesis of NPV Cost/Revenue with 10% discount

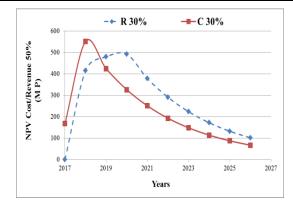


Fig. 6. Hypothesis of NPV Cost/Revenue with 30% discount

5.2. Internal rate of return (IRR)

Internal rate of return (IRR) is an investment indicator. It presents a reduction factor to make the NPV of money stream to be zero ^[18]. On the hypothesis of the Nano cement unit installation in the first year and based on the interest rate in the range of 10% and 30%, IRR can be calculated from the data given about the unit through fixed cost, variable cost, and revenue and it is found to be 57.55%. This value is considered higher than the interest rate approved by the central bank of Egypt 18.75% which means that the project is cost-effective.

5.3. Break – Even point (BEP)

The point where the cost line intersects with income line is defined as Break–Even Point. This means the project has not suffered any harm or gained any cash (zero profit point). It indicates quantity sold to cover the project cost ^[18].

The relation between the accumulative number units and revenue having two scenarios. The first relationship is linear equation. Therefore, 1 year is a long enough period to touch the Break–Even Point, see Equation 2.

$$BEP = \frac{FC}{(S-V)}$$
Eq. 2

Where;

BEP= break – even point;

FC= total fixed expenses (168.5 million LE)

S= selling price of a single unit of product (1500 LE/Ton)

V: variable expenses a single unit of product (960 LE/Ton)

The variable expense (V) is the summation of total annual variable cost form plus the rate of consumption and Maintenance in addition to insurance cost. Depending on the hypothesis of the sale price of a bag that will remain fixed during the study period; the BEP will be achieved after the production of 546000 ton. In summary, the unit can produce 720000 ton/year of Nano cement and the BEP is achieved before 1 year, as shown in Figure 7.

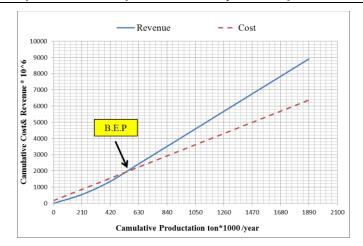


Fig. 7. The Relation between Cumulative Cost and Revenue and Cumulative Production

The variation in production cost and income value annually is the second scenario to assess the feasibility of Nano cement unit. The variable demand is the main factor affecting the sale price of Nano cement which is strongly reflected on the price range from 1200 to 1500 pound. While, the change cost of operation, materials and employees' salaries reflect the variable cost of the ton in range of 959 to 1343 pound. The expected regularly change in sale price and cost is indicated in **Table 8** (with regards to the consumption and maintenance of capital cost). Therefore, a nonlinear relationship between cumulative cost and sale price is created. Whereas the demand establishes a low rate, the expected return will rise depending on only high sale prices. On the other hand, the cost will rise gradually as shown in Figure 8, thus; one year is enough to observe the first BEP. Later, the profit will continue rising for almost 6 years until reaching the second BEP. The production cost and sale price are presented by second-order polynomial equations in equations No 3 and 4 respectively depending on **Table 8** and **Figure 8**. The curves indicate the cost will continue to rise after the second BEP but this is not true because the fixed cost has faded.

Table 8.

25

Time (years)	price /ton	ton Cost/ton	Demand	Cumulative	Total	Total
Third (Jears)	price / ton	Costion	Demana	Cumulative	Cost	revenue
0	1500	0	0	0	169	0
1	1500	959	576000	576000	721	864
2	1463	1007	594000	1170000	1347	1711
3	1425	1055	612000	1782000	2049	2539
4	1388	1103	630000	2412000	2829	3347
5	1350	1151	648000	3060000	3690	4131
6	1313	1199	666000	3726000	4636	4890
7	1275	1247	684000	4410000	5667	5623
8	1238	1295	702000	5112000	6788	6326
9	1200	1343	720000	5832000	8000	6998

Expected Data toward Variable Cost and Revenue

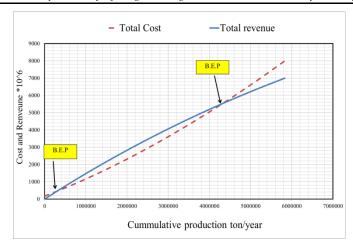


Fig. 8. the Relation between Revenue/Cost and Cumulative Product Ton-Year

$$C = 7 * 10^{-11} x^{2} + 9 * 10^{-4} x + 158.45$$
Eq. (3)

$$R = -5 * 10^{-11} x^{2} + 1.5 * 10^{-3} x + 7.86$$
Eq. (4)

Where;

C: total cost; R: revenue; X: cumulative number of units (tons)

Reduced demand due to purchase power depreciation of the pound is the main factor in decreasing revenue in spite of cumulative profitability. On the other hand, the rise progressively in the cost is predicated as indicated before. Therefore, the production rate can be feasible if the unit saves its production above 576000 ton/ year with sale price not less than, 1200 pound/ ton even if the adaptable cost reaches1343 pounds.

6. Conclusions

Nano materials used in cement plant can develop the construction vision and provide the needs of specialized construction. The impact of Nano cement does not stop at increasing compressive concrete strength but also on saving energy and protecting the environment. The study proves the feasibility of establishing Nano cement unit in existing cement factory through NPV, IRR and BEP value as follow:-

- 1. The net present value indicates the output of subtracting the total sum of revenues and cost is positive value by (1369.79 Million L.E) at 10% interest rate and by 436.91 Million L.E) at 30%. This means the project is feasible by interest rate between 10% and 30%.
- 2. The internal rate of return reaches 57.55% which is above the interest rate of central bank of Egypt by 38.80%, this percent shows the cost-effectiveness of Nano cement unit. The project achieves financial return -Breakeven Point- before 1 year of establishing the unit providing that the production line can produce 720000 ton/year.
- 3. According to the variable cost and revenue, the production rate can be feasible if the unit keeps its production above 576000 ton/ year with sale price not less than 1200 pounds/ ton, even if the adaptable cost in the range of 1343 pound.
- 4. The planned production shall be in the range of 546000 4200000 t to be a profitable project, this could be achieved within (1-6) years.

Acknowledgement

The author wishes to express his sincere appreciation to the Construction Research Institute, National Water Research Centre CRI-NWRC, especially Dr. Ehab Badr Eldein Khalil for the encouragement and the financial support they provided.

REFERENCES

- [1] L. Raki, J. Beaudoin, R. Alizadeh, J. Makar, and T. Sato, Cement and concrete nano science and nano technology, Materials 3, 2010, 918–942.
- [2] Russian Federation, Final report of the experimental industrial testing to produce nano cement and concrete on its basis during the period from 29.03.2016 to 24.05.2016, Aktobe city, Republic of Kazakhstan- Moscow city.
- [3] P. Sabdonoa, F. Sustiawana, and D. Fadlillaha, The effect of nano-cement content to the compressive strength of mortar, Proceedings of 2nd International Conference on Sustainable Civil Engineering Structures and Construction Materials-2014, 386–395.
- [4] M. Bickbau, Capsulation is the principle of composite materials of new generation by nano capsulation, macro capsulation – ultra high strength cement by the method of Nano-Encapsulation, IMET Program International Workshop –Conference, Dubai, 2015.
- [5] B.F. Ikhlef, Nano cement and concretes on their base test in the, U.S, P.R., Chine, the UAE, Saudi Arabia, Portugal and Brazil, IMET Program International Workshop – Conference, Dubai, 2017.
- [6] M.Y. Bickbau, Nanocement as the basis of effective modernization of precast concrete plants, J. Concrete Product Structure, No. 1, 2012, 4–38.
- [7] M.Y. Bickbau, and V.N. Shykun, Nano Cement Future of World Cement Industry and Concrete Technology, 2015.
- [8] H.R. Ashani, S.P. Parikh, and J.H. Markna, Role of nanotechnology in concrete cement based material: a critical review on mechanical properties and environmental impact, Int. J. Nanoscience and Nanoengineering 2, 2015, 32–35.
- [9] Moscow IMET, Final Report of the Experimental Industrial Testing to Produce Nano Cement and Concrete on Its Basis, 2016.
- [10] F. Lai, S. Kimia Sika, M. Zain, and M. Jamil, Nano cement additives development for OPC strength enhancer and carbon neutral cement, Proceedings of 35th Conference on Our World in Concrete in Structures, Singapore, 2010.
- [11] Y.R. Mahajan, Nanotechnology in the Cement Industry, 2012 http://www.nanowerk.com/spotlight/spotid=28101.php (Accessed 15c February 2013).
- [12] R.N. Sherve, Silica sand mineral planning fact sheet, Chemical Process Industries, 3rd ed., McGraw Hill, Tokyo, 2004.
- [13]B. Jo, J. Choi, and S. Kang, An experimental study on the characteristics of chemically synthesized nano cement for carbon dioxide reduction, J. Ceramic Processing Research 12 (2011) 294–298.
- [14] V.N. Shykun, Economy evaluation of the nano cement production management, IMET Program International Workshop – Conference, Dubai, 2015 <u>http://media.wix.com/ugd/457c82_a359b3aa2a594323ada2da8d23993ca7.pdf</u> (Accessed 15 April 2016).
- [15] Annual report 2016-2017 of Central Bank of Egypt http://www.cbe.org.eg/ar/EconomicResearch/Publications/Pages/AnnualReport.aspx
- [16] Separate interim financial statements for the period ended 30 june 2017 together with review report, Suez Cement Company, 2017.
- [17] L.G. Nagalingam, Principle of Finance, CIM, London, 2008.
- [18] P.E. Hicks, Industrial Engineering Management a New Perspective, McGraw-Hill, USA, 2008.

تقييم إنتاج أسمنت النانو للمنشآت الخرسانية في مصر

الملخص العربى:

يعتبر إنتاج أسمنت النانو بإستخدام تكنولوجيا النانو منهجًا جديدًا في صناعة مواد البناء. حيث تمتلك هذه التكنولوجيا القدرة على تقليل حجم جزئيات الأسمنت إلى نطاق النانو مما يزيد من النشاط الكيميائي للأسمنت. الأمر الذي ينتج من خلاله أسمنت عالى الأداء مع المحافظة على البيئة. حيث تقوم هذه الدراسة على تقييم المؤشرات الإقتصادية اللازمة لإنتاج أسمنت النانو داخل مصنع أسمنت قائم في مصر. من خلال استهدف المؤشرات الإقتصادية اللازمة لإنتاج أسمنت النانو داخل مصنع أسمنت قائم في مصر. من خلال استهدف مصانع الأسرات الإقتصادية اللازمة لإنتاج أسمنت النانو داخل مصنع أسمنت قائم في مصر. من خلال استهدف مصانع الأسمنت القائمة على محور قناة السويس كحالة دراسية. وتتلخص المؤشرات الإقتصادية المستخدمة التقيم في صافي القيمة الحالية (NPV) ، ومعدل العائد الداخلي (IRR) ، ونقطة التعادل (BEP). وتساعد النتقيم في صافي القيمة الحالية (NPV) ، ومعدل العائد الداخلي (IRR) ، ونقطة التعادل (BEP). وتساعد النتنائج المستخرجة من هذه الدراسة على إتخاذ قرار بشأن جدوى إنتاج وتسويق أسمنت النانو في السوق النتائج المستخرجة من هذه الدراسة على إتخاذ قرار بشأن جدوى إنتاج وتسويق أسمنت النانو في السوق مؤشر معدل العائد الداخلي (IRR) ، ومعدل العائد الداخلي (IRR) ، ومعدل العائد الداخلي (IRR) ، ونقطة التعادل (BEP). وتساعد موجبة بين سعر فائدة يتراوح بين 10٪ إلى30%. بينما كان موشر معدل العائد الداخلي ألمركزي المصري بنسبة 38.0%. كما أن اكتساب مؤشر معدل العائد الداخلي أعلى من سعر فائدة البنك المركزي المصري بنسبة 30.0%. كما أن اكتساب مؤشر معدل العائد الداخلي أعلى من سعر فائدة البنانو بمعدل 720000 طن سنوياً وبهذا يتضح أن إنتاج أسمنت النانو داخل جمهورية مصر العربية يزيد من قيمة العائد الإقتصادي بالإضافة إلى دوره في تحسين أسمنت النانو داخل جمورية إلى منورة من النانو ما مراسية الانتاني ما مورياً من ونيا موري المصري بنسبة 30.0%. وبينا كان إنتاب مؤشر معدل العائد الداخلي زعلي من سعر فائدة البنان المركزي المصري بنسبة يعدي يران اكتساب موشر معدل العائد الداخلي أعلى من سعر فائدة البنانو بمعدل 720000 طن سنوياً وبهذا برميوره في تصري أنتان ونورة ألى ما مركزي المصري بالإضافة إلى دوره في تصاب أسمنت النانو داخل جمهورية مصر العربية يزيد من قيمة العائد الإقتصادي بالإضافة إلى دوره في تصي أوص الخران ألم